

Pb

2.6

1.4

0.23

ND.

# **Analysis of Cracks in Brass Piping Parts -EPMA and ElementEye JSX-1000S**

#### Introduction


In order to understand the cause and minimize the recurrence of a product malfunction, it is necessary to pursue defects at an early stage. An X-ray fluorescence spectrometer (ED-XRF) can provide fast, non-destructive elemental analysis for any sample state such as solid, liquid, or powder. It can be utilized as a quick screening instrument to track down the source of problems.

### **EDXRF Analysis**



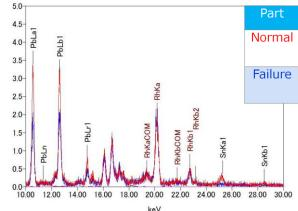
A brass pipe used for water-cooling showed cracks which resulted in water leaking. Using ED-XRF, we conducted elemental analysis at the crack defect and also away from the defect The elemental analysis results reveal that there is a difference in the content of Sn and Pb. Since the element distribution in the cracked part differs from the normal area, we conducted additional tests using EPMA.

## Analysis Result of FP method (Mass %)











B) Failure part (crack)

### **EPMA Analysis**

EPMA can confirm not only the composition but also the spatial distribution. Elemental mapping using EPMA showed that the size of structure of the major elements Cu and Zn differ in the failed area versus the normal section.







# **Summary**

With ED-XRF, information about the elements contained can be obtained guickly and easily. In addition, based on this element information, it is possible to then determine what type of additional analysis would support this investigation. EPMA's elemental mapping enables acquisition of elemental distribution state and organization information, helping to identify the source of trouble.